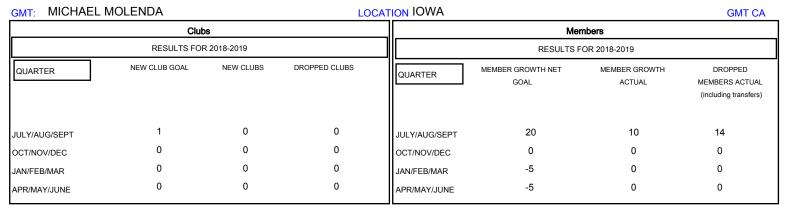
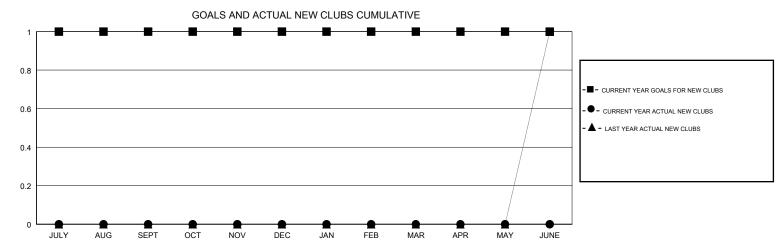


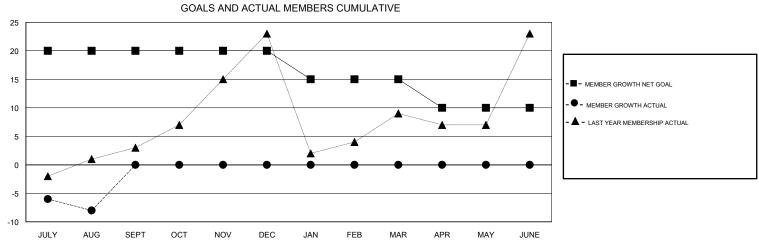
MONTHLY MEMBERSHIP PROGRESS REPORT

District 9 NE

Results as of: 08/31/2018







DROPPED CLUBS: 0		2 CLUBS OF 46 ADDED 1 OR MORE NEW MEMBERS	GENDER DISTRIBUTION MALE 1,082 (79.21%) FEMALE 284 (20.79%)	
DROPPED MEMBERS			Women Percentage Fiscal Year Goal: 25%	
DECEASED	2	CLICK HERE FOR CUMULATIVE MEMBERSHIP DATA	TOTAL FAMILY UNIT MEMBERS	155
CLUB CANCELLED	0			79
OTHER	12		FAMILY MEMBERS PAYING HALF DUES	
TOTAL	14			